DRAWN TO THE LIGHT

Đ-



Drawn to the Light	Page 2
DTTL36	Page 3 - 4
DTTL60	Page 5 - 6
DTTL90	Page 7 - 8
DTTL XL	Page 9





Technical Data Sheets

DTTL Data Sheet	Page 10
Suspension Method	Page 11
Light Source	Page 11




Scabetti was established by Dominic and Frances Bromley with a simple remit; to produce beautifully considered, sometimes quirky, but always desirable objects, made with pride and quality as locally as possible. *Drawn to the Light* is a contemporary design, launched in 2004, with a feeling of grandeur more akin to traditional chandeliers. A cluster of pure white bone china forms 'floats' around the light source, casting enchanting shadows. The natural translucency of bone china accentuates the form and surface pattern of these delicate pieces.

Every *Drawn to the Light* is skillfully prepared by hand in the Scabetti studio in North Staffordshire, England. The design has enabled a collection to evolve, offering *Drawn to the Light* in many different dimensions, made to order, for your interior.






Material: White, Glazed, English Fine Bone China Dimensions: 560mm (22") Diameter, 330mm (13") Depth Photograph: F.Bromley



Location: Private Residence, London, England Material: White, Glazed, English Fine Bone China Dimensions: 560mm (22") Diameter, 330mm (13") Depth Photograph: With thanks to S.Deasley




Material: White, Glazed, English Fine Bone China Dimensions: 700mm (28") Diameter, 420mm (17") Depth Photograph: F. Bromley



Location: Private Residence, Swiss Alps Material: White, Glazed, English Fine Bone China Dimensions: 700mm (28") Diameter, 420mm (17") Depth Photograph: shepandkyles.com



Material: White, Glazed, English Fine Bone China Dimensions: 840mm (33") Diameter, 510mm (20") Depth Photograph: F. Bromley



Location: Private Residence, London, England Material: Deep Burgundy Coloured Glass Dimensions: 840mm (33") Diameter, 510mm (20") Depth Photograph: Fisher Hart



Location: Private Residence, Nicosia, Cyprus Material: White, Glazed, English Fine Bone China Bespoke Diamond Formation Photograph: With thanks to M.Shiacola

Drawn to the Light Data Sheet

Each *Drawn to the Light* is created in the Scabetti studio, and supplied with a central light feature, a ceiling plate and fully illustrated instructions to guide you through the installation process.

Height and Location

Drawn to the Light is made to order. Scabetti guides you in the creation of a sculpture perfectly suited to your interior. From developing personalised 3D visuals to a fully illustrated installation guide.

Material

DTTL36

DTTL60

DTTL90

DTTLXL 36

DTTLXL 60

DTTLXL 90

Drawn to the Light was launched in 2004 in clear glazed, English fine bone china. The central bulb accentuates the beauty of this bone china's natural translucency. The forms are also now available in coloured glass, creating a very different ambience. In both china and glass, the colour of the bulb affects the subtle tones that work their way through the strong yet delicate forms.

Formation of the Cluster

Each sculptural form is suspended beside the next in a geometric pattern. This brochure details the standard collection of circular clusters. Other formations, such as diamond or rectangular clusters can be developed on request.

2.5

3.4

4.6

5.2

8.5

12.5

36

60

90

36

60

90

Each Drawn To The Light (DTTL) Form;

560 (22)

700 (28)

840 (33)

984 (39)

1262 (50)

1540 (61)

Material	Ceramic: English Fine Bone China	
Colour	White	
Finish	Clear Glaze	
	W mm(inches)*	Weighs*
DTTL	W mm(inches)* 120mm (5")	Weighs* 40g

Reference D mm(inches)* H mm(inches)* Forms Weight(kg)*

330 (13)


420 (17)

510 (20)

630 (25)

800 (31)

970 (38)



D	
	H

*Each form is slipcast and each made by hand, therefore these values are approximate.

Suspension Method

Drawn to the Light is available in a number of standard sizes which include a white or polished steel ceiling plate designed to hold the bone china forms in a cluster around a single light fitting. The suspension plate is also available in bespoke materials, such as solid oak, and can be modified to suit its environment.

Light Source

UK and Europe (220-240 / 50Hz)

Scabetti provide a Point Light Source for the central light feature. Each comes with ceiling brackets and a ceiling rose and are CE compliant.

A single E27 lamp holder, wired with clear flex is supplied. These lamp holders accept standard E27 screw fit bulbs. A Halogen light bulb will create a very crisp light with shadows cast on the surrounding walls. You may like to consider alternative bulbs as different light sources create very different effects. Consider opal (frosted), coloured, low energy or LED bulbs for example. Dimming of the light is possible depending upon the type of bulb chosen.

North America (100-127V / 60Hz)


Scabetti provide a Point Light Source made using UL listed components assembled to British Standards which are CE compliant. A single E26 lamp holder, wired with clear flex. These lamp holders accept standard E26 screw fit bulbs.

Other

Where restrictions apply, *Drawn to the Light* can be supplied as a sculpture with no internal light fitting, to be suspended around an existing fixture.

Drawn to the Light XL

The light source for *Drawn to the Light XL* is specified for each commission to suit your and your location's needs.





lighting sculpture interior accessories by Dominic & Frances Bromley t: +44 (0) 1538 371 471 e: info@scabetti.co.uk www.scabetti.co.uk

Made by hand in England

©2016 Scabetti Ltd. All rights reserved. Scabetti is a member of ACID, FSB and SBID. Scabetti and the Scabetti roundel are registered trade marks of Scabetti Ltd.